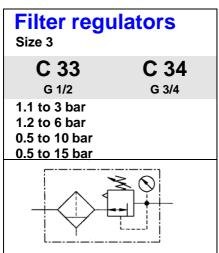
Compressed air conditioning





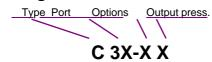
Characteristics

Туре	C 33	C 34
Port	G 1/2	G 3/4
Pressure gauge port	G 1/4	
Type of construction	Diaphragm pressure regulator with self-relieving design Centrifugal filter Sintered filter element	
	Special version	ons on request
	e.g Reverse	flow port closed
Input pressure p ₁	Max. 16 bar with p Max. 20 bar with m	
Input pressure p₁	Max. 16 bar	
with fuly-automatic drain	Min. 1.5 bar	
Control range p ₂	0.1 to 3 bar / 0.2 to 6 bar	
	0.5 to 10 bar / 0.5	to 16 bar
Mounting position	Vertical, drain plug	at bottom
Mounting type	Bracket and nut, he Bracket or two thro	
Medium temperature	Max. 60 °C (other	· ·
Ambient temperature	Max. 60 °C range	
Filter rating	5 µm, 8 µm on req	·
Bowl capacity	Max. 50 cm ³ conde	
Condensate drain	Semi-automatic Fully-automatic on	request
Weight [g]	991 / 1076 with pre	

Materials

Part		Material
Head piece (body)		Z 410
Spring bonnet		POM
Diaphragm	\rightarrow	NBR-brass
Pressure spring		Galvanised steel
Valve cone	\rightarrow	NBR-brass
Counter-pressure spring		Stainless steel
O-ring 50x2	\rightarrow	NBR
Spring bonnet, lockable		POM-AI
Lock cylinder		Brass
Filter element 5 µm		PE
Condensate bowl		Polycarbonate
Baffle		PA

Ordering information



Order example: C 33-K 10-HA

Port		
3 3	G 1/2	
3 4	G 3/4	
Options		
K-HA	Plastic bowl	
M-SR	Metal bowl with sight glass	
S	Bowl guard	

Please use the suffix »A« to order fully-automatic drain

Description

- Block design
- Simple block mounting with other devices using conical clamps and half threads
- Joiner sets (KP 33) required for block mounting
- Pressure setting can be locked by pushing the knob down
- Flow direction: -Entry in direction of arrow
- Independent of inletpressure
- Pressure gauge \varnothing 50 mm included
- Pressure gauge can be mounted at both ends
- Lockable adjusting knob (on request)
 Filter rating acc. to ISO 4003
- Bowl guard can be retrofitted without tools

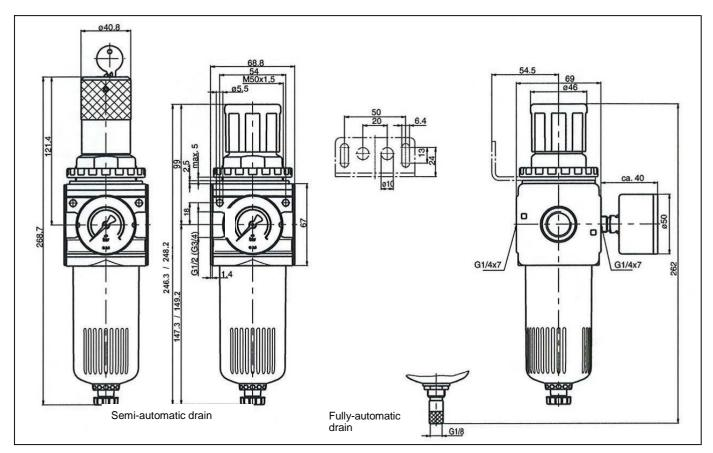
Main spare parts

Part	Part No.
ightarrow Set of wearing parts	22.1833.4
- Diaphragm, cmpl.	
 Valve cone, cmpl. 	
- O-ring 50x2	
Pr. gauge Ø 50 mm, G1/4	
0 to 4 bar	204-KD
0 to 6 bar	205-KD
0 to 10 bar	206-KD
0 to 16 bar	207-KD

Compressed air conditioning



Dimensions [mm]



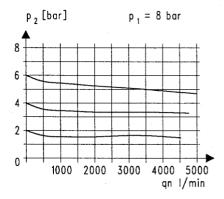
Flow rates

Flow rates at $p_1 = 10$ bar

Art. No.		C 33	C 34
Output pressure p2 = 6.3 [bar]	QN m³/h	210	210
Nominal flow ($\Delta p = 1 \text{ bar}$)	l/mi	6700	6700

Flow characteristic

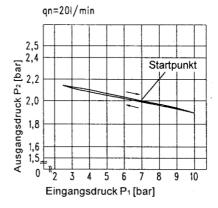
Control range 0.5 to 10 bar



Hysteresis

Hysteresis of $\mathbf{p_2}$ as a function of rising (falling) $\mathbf{p_1}$ at a constant draw-off rate QN 20 l/min Basic setting (starting point): $\mathbf{p_1}$: 7.0 bar

p₂: 2.0 bar



Accessories

Designation	Order No.
Nut M50x1.5	R 33-55
Mounting bracket with nut R 33-55	MV 50
Mounting bracket with 2 screws, cmpl.	ZW 33
Joiner set	KP 33
Joiner set for narrow diverter block	KP 33 Z
Metal bowl with sight glass	MS 33 FS
Metal bowl with sight glass and fully-autom. drain valve	MS 33 FS-A
Polycarbonate bowl with semi-automatic drain valve	KS 33 F-HA
Polycarbonate bowl with fully-automatic drain valve	KS 33 F-A
Bowl guard	SK 33
Filter element 5 µm	633.6.905
Filter element 8 µm	653.6.908
Automatic drain	655.6.900



Art. No.	Ident No.
C 33-K 3-HA	100476
C 33-K 6-HA	100477
C 33-K 10-HA	100478
C 33-K 16-HA	100479
C 34-K 3-HA	100480
C 34-K 6-HA	100481
C 34-K 10-HA	100482
C 34-K 16-HA	100483
C 33 - S	100490
C 34 - S	100491
C 33 M-SR	100495
C 34 M-SR	100496

Art. No.	Ident No.
22.1833.4	100444
204-KD	101675
205-KD	101676
206-KD	101677
207-KD	101678
R 33-55	100440
MV 50	100439
ZW 33	100441
KP 33	100442
KP 33 Z	100443
MS 33 FS	100502
MS 33 FS-A	100503
KS 33 F-HA	100504
KS 33 F-A	100505
SK 33	100506
633.6.905	100507
653.6.908	100983
655.6.900	100362