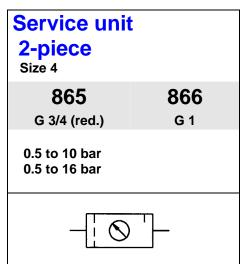


Compressed air conditioning





Characteristics

Туре	865	866
Port	G 3/4 (red.)	G 1
Pressure gauge port	G 1/4	
Type of construction	- Centrifugal filter	
	Sintered filter element	
	 Diaphragm pressure regulator with 	
	self-relieving design	
	- Proportional lubricator	
Input pressure p₁	Max. 16 bar with plastic bowl	
	Max. 25 bar with metal bowl	
Input pressure p ₁	Max. 16 bar	
with fully-automatic drain	Min. 1.5 bar	
Control range p ₂	0.5 to 10 bar / 0.5	to 16 bar
Mounting position	Vertical, drain valv	e at bottom
Mounting type	Bracket on regulator	
Medium temperature	Max. 60 °C (other	temperature
Ambient temperature	Max. 60 °C range	•
Filter rating	40 μm	io on roquest,
Bowl capacity	Filter: Max. 300 cm ³ condensate	
. ,	Oil-mist lubricator:	550 cm ³
Condensate drain	Manual, semi-auto	matic
	Fully-automatic on	request
Weight [g]	4500	

Ordering information



Order example: 866 K

Port	
86 5	G 3/4
86 6	G 1
Options	
K	Plastic bowl
M	Metal bowl
S	Bowl guard

Please use the suffix »A« to order fully-automatic drain

Description

- Standard design
- Independent of inlet pressure
- Pressure gauge Ø63 included
- Filter rating acc. to ISO 4003
- Oil can be filled under pressure

Materials

Part	Material
Head piece (body)	Al
Spring bonnet	Al-brass
Diaphragm	NBR-brass
Pressure spring	Galvanised steel
Valve cone	NBR-brass
Counter-pressure spring	Stainless steel
O-ring 68x3	NBR
O-ring 87x3	NBR
Filter element 40 µm	Polyethylene
Condensate bowl	Polycarbonate
Oil bowl	Polycarbonate
Oil fill plug	POM-NBR
Sight dome	PA
Sight dome – metal	Zinc-glass-NBR

Recommended oil

Special pneumatic oil 32

Viscosity at 40 °C: 32 cSt [mm²/s] Temperature range: -35 to +85 °C

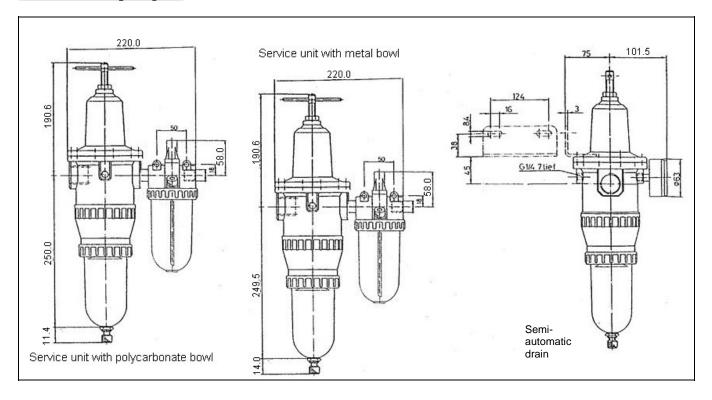
Oil bowls made of plastic (polycarbonate) are corroded by additives, anti-freeze agents and synthetic oils. We therefore recommend using mineral oils from approx. 22 to 32 cSt or up to 68 cSt in conjunction with impact tools.

Metal bowls and metal sight domes should be used for all other oil grades.

Compressed air conditioning



Dimensions [mm]

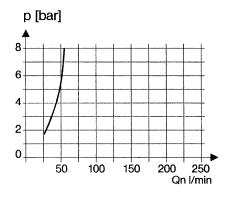


Flow rates

Flow rates measured under normal conditions

Output pressure p ₂		6
Nominal flow	QN m³/h	240
$(\Delta_p = 1 \text{ bar})$	QN I/min	4000

Lubricator operating limit

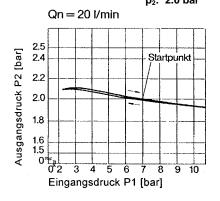


Accessories

Designation	Order No.
Mounting bracket	H 86
Metal bowl (filter)	650/12
Metal bowl (lubricator)	740/14
Plastic bowl (filter)	650/2-HA
Plastic bowl (lubricator)	740/04
Bowl guard, incl. swivel nut	SK 03
Fully-automatic drain (external)	65/0-N
Fully-automatic drain (internal)	655,6,900

Hysteresis

Hysteresis of \mathbf{p}_2 as a function of rising (falling) \mathbf{p}_1 at a constant draw-off rate QN 20 l/min Basic setting (starting point): \mathbf{p}_1 : 7.0 bar \mathbf{p}_2 : 2.0 bar



Main spare parts

Part	Part No.
→ Set of wearing parts Sight dome (polycarbonate) Sight dome (metal) Filter element 40 µm	22.643.4 760.7.990 760.7.991 655.6.940
Pr. gauge ∅ 63 mm, G1/4 0 to 10 bar 0 to 16 bar	217-KD 218-KD