

Characteristics

Туре	845.01	845.02	
Port	G 1/8	G 1/4	
Pressure gauge port	G 1/8		
Type of construction	Centrifugal filter Sintered filter element Diaphragm pressure regulator with self-relieving design Proportional lubricator		
Input pressure p ₁	max. 16 bar with plastic bowl max. 25 bar with metal bowl		
Control range p ₂	0.5 to 10 bar Other control ranges on request		
Mounting position	Vertical, drain plug at bottom		
Mounting type	Bracket on regulator In-line		
Medium temperature Ambient temperature	Max. 60°C (other temperature Max. 60°C ranges on request)		
Filter rating	40 μm, 5 μm (standard)		
Bowl capacity	Filter: Max. 16 cm³ condensate Oil-mist lubricator: 17 cm³		
Condensate drain	Semi-automatic (standard) Fully automatic (optional, KS 11 F-A)		
Weight [g]	600		

Materials

Part	Material
Head piece (body)	Zinc - Z 410
Spring bonnet	POM-brass
Diaphragm	NBR-brass
Pressure spring	Galvanised steel
Valve cone	NBR-brass
Counter-pressure spring	Stainless steel
O-ring 30 x 2	NBR
Filter element 40 µm	Bronze
Condensate bowl	Polycarbonate
Air deflector	ABS
Filter holder	PA
Oil bowl	Polycarbonate
Oil fill plug	Brass-NBR
Sight dome	PA
Sight dome - metal	Zinc-glass-NBR

Ordering information



Port		
845.0 1	G 1/8	
845.0 2	G 1/4	
Options		
K	Plastic bowl	
M	Metal bowl	

Order example: 845.02 K

Description

- Standard design
- Independent of inlet pressure
- Pressure setting can be locked by pushing the knob down
- Pressure gauge ∅40 included
- Filter rating acc. to ISO 4003
- Oil can be filled under pressure
- Bowl guard cannot be fitted

Recommended oil

Special pneumatic oil

Viscosity at 40°C: 32 cSt [mm²/s] Temperature range: -35 to +85°C

Oil bowls made of plastic (polycarbonate) are corroded by additives, anti-freeze agents and synthetic oils. We therefore recommend using mineral oils from approx. 22 to 32 cSt or up to 68 cSt in conjunction with impact tools.

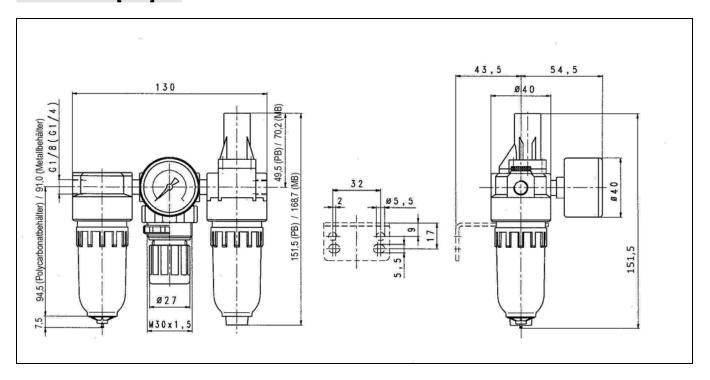
Metal bowls and metal sight domes should be used for all other oil grades as well as anti-freeze agents.

1.1

Compressed air conditioning

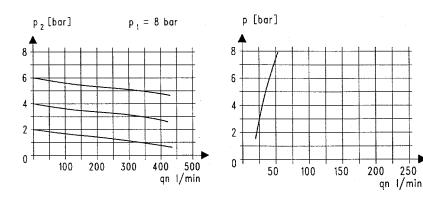


Dimensions [mm]



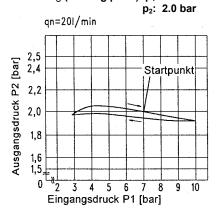
Flow characteristic

Lubricator operating limit



Hysteresis

Hysteresis of p_2 as a function of rising (falling) p_1 at a constant draw-off rate QN 20 l/min Basic setting (starting point): p_1 : 7.0 bar



Flow rates

Flow rates at $p_1 = 8$ bar

Output pressure $p_2 = [bar]$		6	
Nominal flow ($\Delta_p = 1 \text{ bar}$)	QN m³/h	18	
. ,	l/min	300	

Accessories

Designation	Order No.	
Mounting bracket with nut and washer	MV 30	
Metal bowl (filter)	640/11	
Metal bowl (lubricator)	740/11	
Plastic bowl (filter)	640/1	
Plastic bowl (lubricator)	740/01	
Plastic bowl with automatic drain (filter)	KS 11 F-A	
Automatic drain	655.6.900	

Main spare parts

Part	Part No.		
Set of wearing parts	22.482.4		
Sight dome (polycarbonate)	760.7.990		
Sight dome (metal)	760.7.991		
Filter element 5 µm	611.6.905		
Filter element 40 µm	640.6.940		
Pr. gauge ∅40, G1/8 0 to 10 bar 0 to 16 bar	110.46-KD 110.47-KD		