

3/2-way shut-off valve, manually operated

7-22-A



»G-mini« Series

Symbol ###

GK 05, GK 06

Product features

- Rotary switch can be turned 90°, lockable.
- The valve is used to switch off the air supply and is normally installed upstream of a pressure regulator, filter regulator or service unit.
- When the valve is closed, the residual air on the P2 side is discharged into the atmosphere through the relief port on the bottom.

Specifications / Technical data

	Size	Size 200					
Art. No.	GK 05	GK 06					
Fluid	A	ir					
Port size	1/8"	1/4"					
Exhaust port size	1/	1/4"					
Acting type	Ma	Manu					
Valve type	3 port	3 port 2 way					
Pressure range	0 to 9 bar (0 to 0.9	0 to 9 bar (0 to 0.9 MPa, 0 to 130 psi)					
Proof pressure	15 bar (1.5 N	15 bar (1.5 MPa, 215 psi)					
Temperature range	-20 to	-20 to 70 °C					
Operation angle	90	90°					
Suitable F.R.L type	Suitable for all compon	Suitable for all components of »G-mini« series					
Flow rate measurement							
at P1 = 8 bar, P2 = 6 bar	1750	1750 L/min					
and pressure drop	1700						
Δp = 1 bar							

Ordering information

Art. No.	Туре
GK 05, GK 06	3/2-way shut-off valve, manually operated, 3/2-way with »HW« mounting bracket

03/2013 © Riegler 7-22-A Data subject to change 1

7-22-A

3/2-way shut-off valve, manually operated

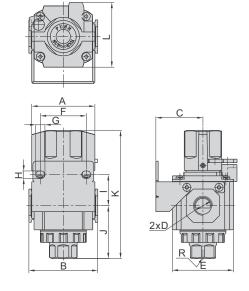


»G-mini« Series

GK 05, GK 06

Body dimensions

GK 05, GK 06

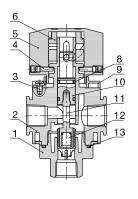


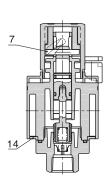
Art. No.	Α	В	С	D	Е	F	G	Н	1	J	K	L	R
GK 05	42	47	30	1/8"	40	27	8.5	5.5	23	36.5	89	42.5	1/4"
GK 06				1/4"									

(Values in mm, exception D, R = inch)

Components and materials

GK 05, GK 06





No.	Item	Material
1	Valve cap	Aluminium alloy ADC10
2	Body	Aluminium alloy ADC10
3	Screw	Steel SCM435
4	Operating screw	Steel S35C
5	Adjusting screw	POM
6	Special screw	PA66
7	Fixing plate	Steel S35C
8	O-ring	NBR
9	Cover	POM
10	Spool	Steel
11	Plug	Brass + NBR
12	Spring	Stainless steel
13	O-ring	NBR
14	Cover	POM

Accessories

	Art. No.	Туре
	UB 200	Joiner without wall mounting
	LB 200	Joiner with wall mounting, 1 drilled hole
	TB 200	Joiner with wall mounting, 2 drilled holes
Co-Co-Co-Co-Co-Co-Co-Co-Co-Co-Co-Co-Co-C	HW 201	Mounting bracket, incl. 4 screws

Data subject to change © Riegler 7-22-A 03/2013